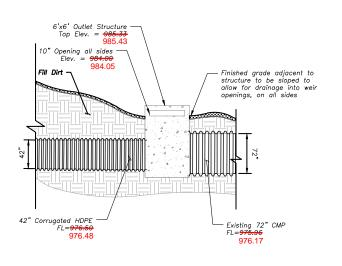


Detention Basin Outlet Structure (Str. 3-2)

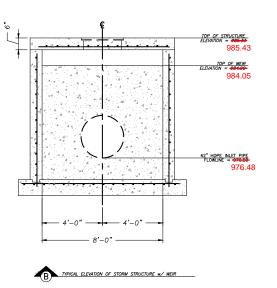


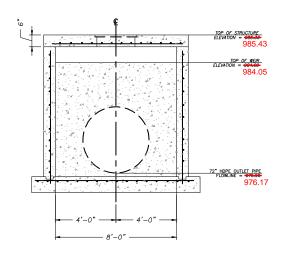
Junction Box Detail

Detention Basin Outlet Detail

TOP OF STRUCTURE ELEVATION = 905.33 10" WEIR OPENING (ON ALL SIDES)
ELEVATION = 904.00 42" CORRUGATED HDPE FLOWLINE = 976.50

A TYPICAL SECTION OF STORM STRUCTURE W/WEIR





TYPICAL ELEVATION OF STORM STRUCTURE W/ WEIR

Junction Box Structure (Str. 3-3)

AS-BUILT

900.02

900.00 INDICATES "AS-BUILT" VALUE

ALL OTHER DATA IS ASSUMED TO BE AS DESIGNE AND HAS NOT BEEN FIELD VERIFIED





Detail Center Ø Sales

Automotive A New Facility for

2100 NE Independence Ave Lee's Summit, Missouri 64064 02.21.2020 drawn by SLM drawked by PAM revisions

02.16.2021 FDP