

Submittal Requirements:

- 1. All applications shall be accompanied by written approval of the property owner or landlord (see page 3 of this application).
- 2. Design, graphic, or drawing of the proposed sign with dimensions.
- 3. Site plan showing the location of the proposed monument, temporary, or other detached sign.
- 4. Applicable sign permit fee shall be submitted at the time of application.

Permits are required for the following sign types:

Wall Signs: The following information shall be submitted:

- Building elevation(s) showing: building width, building height, façade area, and the exact sign location(s).
- In some situations, a site plan indicating the building, parking areas and property lines may be necessary.
- Sign specifications showing: exact copy, size, length, height, area, materials, color, lighting and type.
- All information submitted shall be to scale and include dimensions and area of sign.

Detached Signs (monument and directional): The following information shall be submitted:

- Site plan indicating the building, parking areas and property lines as well as the proposed sign with dimensions to all property lines.
- Sign specifications showing: exact copy, size, length, height, area, materials, color, lighting and type.
- All information submitted shall be to scale and include dimensions and area of sign.
- A minimum of 25 square feet of landscaped area, <u>exclusive</u> of the sign structure area, shall be located at the base of each freestanding monument sign. Landscaping shall be shown on accompanying site plan to scale.

<u>Temporary Signs:</u> The following information shall be submitted:

- Building elevation(s) showing: building width, building height, façade area, and the exact sign location(s).
- Site plan indicating the building, parking areas and property lines as well as the proposed sign with dimensions to all property lines.
- Sign specifications showing: exact copy, size, length, height, area, materials, color, lighting and type.
- All information submitted shall be to scale and include dimensions and area of sign.

Other Requirements:

 All signs shall be designed and constructed to withstand wind pressure of not less than 25 pounds per square foot.

Refer to Article 13 of the Unified Development Ordinance at: www.cityofls.net/Development/Zoning-Subdivision-Regulations/Unified-Development-Ordinance.aspx

Contact the Development Services Department with questions at 816-969-1200.



		SIGN PE	ERMIT A	<i>APPLICA</i>	TION			
Project	Business Name:	Lee's Summit	Medical (Center - Amb	ulatory S	urgery Center		
Project	Address/Location: _	1950 SE Blue	Parkway,	Lee's Sumn	nit, Missou	ıri 64063		
Applica	nt: Tim Mayer							
Applica	nt's Address: 1120 E	East 13th Stree	et, Kansa	s City, Misso	uri 64106			
Applica	nt's Phone & Fax #:	816-994-8855	1					
Applica	nt's Email Address:	tim@ltdsigns	.com					
Туре о	f Sign: Check on	ly one						
	Wall Sign (\$100)			\square	Monum	ent/Detached	Sign (\$10	JO)
	Temporary Sign (\$5	50)			Direction	onal Sign (\$50))	
Illumin	ation: Specify wh	ether the sig	gn is illun	ninated				
LICENS INSTAL	Illuminated * IF BRANCH CIRC ED ELECTRICAL LATION. ALL SIGNS	CONTRACTO S INVOLVING	R MUST	OBTAIN L LIGHTS OF	ABLE FOR ELECTRIC R OTHER I	CAL PERMIT ELECTRICAL [PRIOR DEVICES	TO
	TS SHALL DISPLA WRITER'S LABORA		L CERTI	FYING IT	AS BEIN	G APPROVE	D BY	
UNDER		TORIES, INC.					D BY	
UNDER Sign D	WRITER'S LABORA	TORIES, INC.	Vall and I	Monument/L	Detached	Signs		ТНЕ
UNDER Sign D Height	WRITER'S LABORA' imensions and Se	TORIES, INC. thacks for W ft (X) Width	<i>Vall and I</i> of sign: _	<i>Monument/L</i> 9.05_f	Detached	Signs a of sign: 33		THE
UNDER Sign D Height Area of	WRITER'S LABORA imensions and Se of sign: 3.65 building façade/wa	TORIES, INC. thacks for W ft (X) Width	Vall and I	Monument/L 9.05_f Total heigh	Detached i (=) Area it of detac	Signs a of sign: 33 hed sign:		THE sq ft 3_ft
UNDER Sign D Height Area of	WRITER'S LABORA imensions and Se of sign: 3.65	tories, INC. thacks for W ft (X) Width III: Iine: 15	Vall and I of sign: _ sq ft ft	Monument/I 9.05_f Total heigh	Detached t (=) Area t of detace r property	Signs a of sign: 33 hed sign:	s	THE sq ft ft
Sign D Height Area of Setbac The appl plans an	writer's Labora imensions and Second sign: 3.65 building façade/waters: front property I side property I icant understands that and specifications. All rivere merely licenses revolutions.	thacks for Wall: Inne: 15 Inne: 100+ Ithis permit is issights and privilegocable at any times	of sign: _ sq ft ft ft sued only fo	9.05 f Total heigh rea side	Detached i (=) Area it of detace r property e property ed here in a visions of th	Signs a of sign: 33 thed sign: line: 300+ line: 50+ and included in a is Ordinance, or	accompan any applica	SQ ft ft ft ying
Sign D Height Area of Setbac The appl plans an	writer's Labora imensions and Se of sign: 3.65 building façade/wa iks: front property I side property I icant understands that id specifications. All ri are merely licenses revo	thacks for Wall: Inne: 15 Inne: 100+ Ithis permit is issights and privilegocable at any times	of sign: _ sq ft ft ft sued only fo	9.05 f Total heigh rea side or work describe d under the pro	Detached i (=) Area it of detace r property e property ed here in a visions of th	Signs a of sign: 33 thed sign: line: 300+ line: 50+ and included in a is Ordinance, or	accompan any applica	THE sq ft ft ft
Sign D Height Area of Setbac The appl plans anthereto, a	writer's Labora imensions and Second sign: 3.65 building façade/waters: front property I side property I icant understands that and specifications. All rivere merely licenses revolutions.	thacks for Westbacks for Westb	of sign: sq ft ft ft ft sued only fo ges acquired the by the Di	9.05 f Total heigh rea side or work describe d under the pro	Detached i (=) Area it of detace r property e property ed here in a visions of th	Signs a of sign: 33 whed sign: line: 300+ line: 50+ and included in a is Ordinance, or vices Department	accompan any applica	THE sq ft ft ft
Sign D Height Area of Setbac The appl plans an thereto, a	writer's Labora wimensions and Second sign: 3.65 building façade/water with side property I	thacks for Wall: Ine: 15 Ine: 100+ this permit is issights and privilegocable at any time and time the below this life.	of sign: sq ft ft ft ft sued only fo ges acquired the by the Di	9.05 f Total heigh rea side or work describe d under the pro rector of Devel	Detached i (=) Area it of detace r property e property ed here in a visions of th opment Ser	Signs a of sign: 33 whed sign: line: 300+ line: 50+ and included in a is Ordinance, or vices Department	accompan any applica	THE sq ft ft ft ying
Sign D Height Area of Setbac The appl plans an thereto, a	writer's Labora wimensions and Second sign: 3.65 building façade/water with side property I	thacks for Wall: Ine: 15 Ine: 100+ this permit is issights and privilegocable at any time and time the below this life.	of sign: sq ft ft ft ft sued only fo ges acquired the by the Di	9.05 f Total heigh rea side or work describe d under the pro rector of Devel 4/24/24 Zoning:	Detached it (=) Area it of detace r property e property ed here in a visions of th opment Ser	Signs a of sign: 33 hed sign: line: 300+ line: 50+ and included in a is Ordinance, or vices Department Date Permit Fee:	accompan any applicant.	THE sq ft ft ft ying ation
Sign D Height Area of Setbac The appl plans an thereto, a	writer's Labora imensions and Se of sign: 3.65 building façade/wa iks: front property I side property I icant understands that id specifications. All ricare merely licenses revo	thacks for We ft (X) Width all: line: 15 line: 100+ this permit is issights and privilegocable at any time and time and time are also below this limite below this limite.	of sign: sq ft ft ft ft sued only fo ges acquired the by the Di	9.05 f Total heigh rea side or work describe d under the pro rector of Devel 4/24/24 Zoning: Receipt #	Detached it (=) Area it of detace r property e property ed here in a visions of th opment Ser	Signs a of sign: 33 shed sign: line: 300+ line: 50+ and included in a is Ordinance, or vices Department	accompan any applicant.	THE sq ft ft ft ying ation



SIGN PERMIT AUTHORIZATION

Comes now HPIV Kansas City, LLC	, who being
(landlord or property owner)	
duly sworn upon his/her oath, does state that he/she	
given permission to the applicant to place signage at	. 1950 SE Blue Parkway, Lee's Summit, ·
Missouri 64063	
(location add	ess)
Dated this 6th day of May Signature of La Todd W. Kibler Printed Name	ndlord of Property Owner



Lees Summit Ambulatory Surgery Center

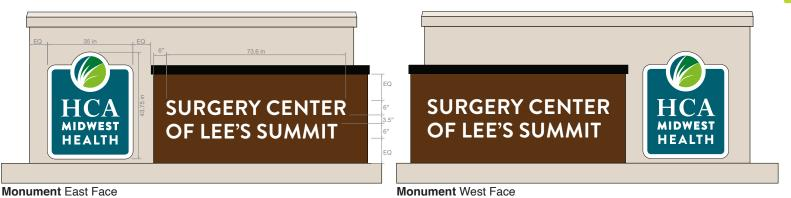
Date April 3 2024

4/17/2024

1120 East 13th Street Kansas City MO, 64106 phone 816.994.8855

LTDsigns.com



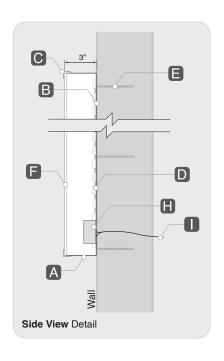


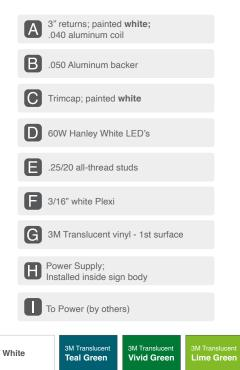
Revision

35 in ø G **HCA MIDWEST HEALTH**

Double Sided Monument Front Illuminated logo

Qty 2 (1 for each face)





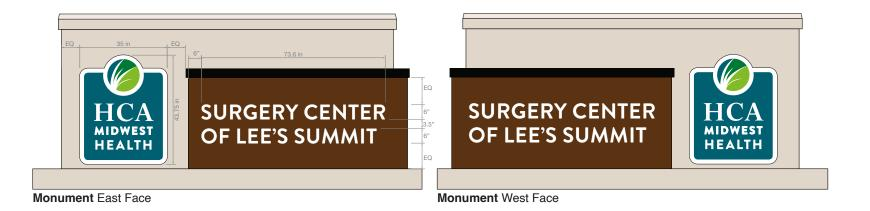
Lees Summit Ambulatory Surgery Center

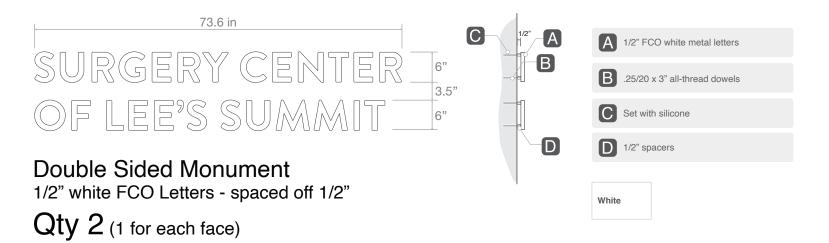
Date April 3 2024

Revision

4/17/2024

1120 East 13th Street Kansas City MO, 64106 phone 816.994.8855 LTDsigns.com SIGNS &





Location/install detail

Lees Summit Ambulatory

Surgery Center

April 3 2024

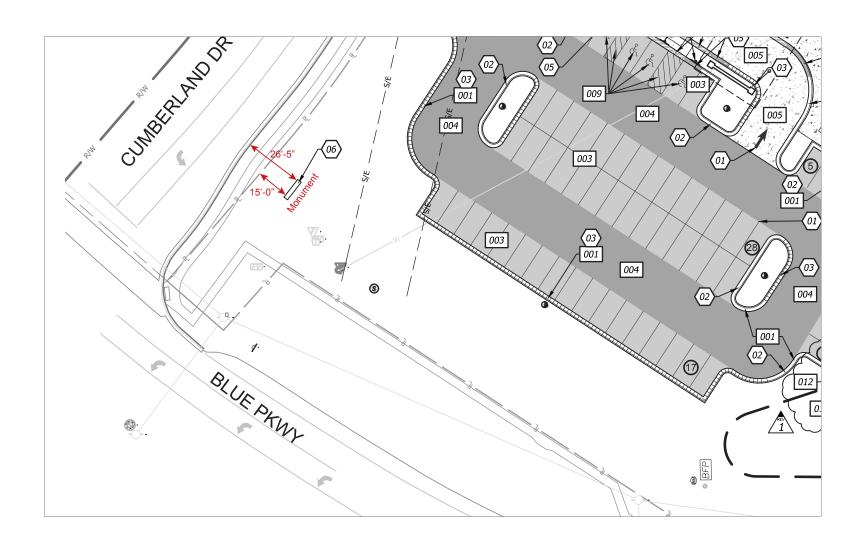
Date

FINAL 4/17/2024

Revision

1120 East 13th Street Kansas City MO, 64106 phone 816.994.8855 LTDsigns.com

SIGNS & GRAPHICS



☐ Color call-outs